






02	Company History	14	Unity	38	Wonder	56	Owners' Resources
04	60 <sup>th</sup> Anniversary	16	Unity Floorplans	40	Wonder Floorplans		
06	Key Features	18	Unity   Murphy Bed Lounge	42	Wonder   Murphy Bed Lounge		
12	Chassis Features	20	Unity   Murphy Bed	44	Wonder   Rear Lounge		
		22	Unity   FX	46	Wonder   Rear Twin Bed		
		24	Unity   Corner Bed	48	Wonder Design		
		26	Unity   Rear Lounge	52	Wonder Options		
		28	Unity   Twin Bed	54	Wonder Specifications		
		30	Unity Design				
		34	Unity Options				
		36	Unity Specifications				





Our vision is to be a premier company.

We're inspired by the freedom to explore and driven by a commitment to growing our community.

Our story began in 1965 when P.W. Enns, who owned a plumbing and heating business in Winkler, Manitoba, Canada, took an interest in manufacturing travel trailers while visiting Elkhart, Indiana, on a volunteer trip. Arriving home with his newfound business venture, he enlisted the help of his two sons-in-law, Philipp R Ens and Peter Elias. With enthusiasm and energy Triple E was born. The three Es – Enns, Ens, and Elias – became the components of our name, Triple E Recreational Vehicles.

The company started with great modesty. What began as a family-owned operation, with a small group of employees, has today developed into one of North America's leading RV manufacturers. Over the years many different models were introduced. From travel trailers, fifth-wheels, Class A motorhomes to our current line-up of Class C motorhomes, these products represent 60 years of hard work, and hundreds of thousands of hours of commitment and dedication from our employees.

Triple E is fortunate to be located in an area with a rich cultural heritage. Our employees are highly skilled craftspeople with strong work ethic and unwavering dedication. Our commitment to quality and listening to our customers' invaluable feedback has been the foundation of our success. We have seen many changes within the RV industry and, today, Triple E remains one of the last surviving RV manufacturers in Canada.

We look to the future with renewed energy and optimism. The company has strong leadership and an excellent workforce. Our products are recognized as some of the finest in the industry. The next generation of our company is driven by innovation while remaining committed to our long-standing history of quality craftsmanship.

60 years later our vision remains committed to being a premier company. We're inspired by the freedom to explore and driven by a commitment to growing our community of employees, customers, dealers, suppliers, and our local community. May you experience the joy of companionship, surprise and adventure, as the road leads you on your journey ahead.



#### 1965

#### The Beginning

Triple E was incorporated on October 17, 1965.



#### 1972

#### Staff Dedication

The company contemplated shutting its doors. It was the dedication, loyalty, and work ethic of laid off staff that would characterize the Triple E community. The staff called a meeting with management and offered their labour, free of charge, to re-build the plant.

#### 1990

#### 25<sup>th</sup> Anniversary

The product line up included the Empress, the Empress SE, and the Regency. The Class C Regency continued to gain popularity, offering all the amenities, design and features that a Class A offered, in a more compact unit.

#### 2002

#### The First Mercedes-Benz Class B Leisure Travel Vans was the first North American manufacturer to produce a Class B Motorhome on the 21.5-foot Mercedes-Benz Sprinter 2500 Cargo Van.



#### 2009 - Unity

#### 2010

#### Consolidation

As a result of the economic state of the RV manufacturing industry in North America during the great recession, Triple E RV and Leisure Travel Vans were consolidated into one operation. Triple E made the decision to discontinue Class A, travel trailer and fifth wheel production and focus on the Class B and C markets.





1967

#### Canada's First Motorhome Prototype

"The Caravan" was constructed on a salvaged Ford Truck Chassis, fully equipped with toilet facilities, hot and cold running water, shower, oven, refrigerator, and wall-to-wall carpeting. 1969

#### Acquisition of Triple E

Jim Pattison, of Neonex Leisure Products, acquired a controlling interest in Triple E in 1969. Triple E welcomed his business expertise and marketing skills to aid in its rapid growth. 1970

### The Original Motorhome Chassis

With no chassis' in GM's lineup suitable for a motorhome addition, P.W. Enns modified a GM truck chassis to create his vision.

One year later, GM introduced an RV chassis utilizing similar engineering modifications.

1972

#### Fire Destroys the Entire Operation

Fire spread through the factory, tragically claiming the life of general manager Henry Schellenberg of the Motorhome division.

1974

#### Triple E Canada Restored

During the economic downturn and two years after fire destroyed the plant, Phil Ens, and P.W. Enns bought back the company. Triple E Canada was restored to family ownership. 1978

#### **Leisure Travel Vans Begins**

Leisure Travel Vans was founded in 1978 by Reg and Saide Harder in Gretna, Manitoba. 1987

#### International Expansion

Triple E expanded internationally targeting countries including Germany, Sweden, Holland, Norway and Japan.



1988

#### Launch of the Empress

The Empress SE was launched in Canada, featuring a 45° sloped windshield for increased visibility, an abundance of storage space, and four season capabilities.



2005

#### The Serenity

Leisure Travel Vans launched the widebody Freedom 2 Serenity, built on the Mercedes-Benz Sprinter 3500 cab chassis. The model featured a full fiberglass body, a separate sleeping area, and a bathroom equipped with a full corner shower, toilet, sink and vanity.



2008

#### Triple E Acquires Leisure Travel Vans

The Class B van manufacturer was located in Morden, Manitoba just seven miles down the road from Triple E.

2009

#### An Industry First

Triple E launched the Unity by Leisure Travel Vans – the industry's first Class C motorhome with a queen size Murphy bed built on a Mercedes-Benz chassis. The Unity quickly became recognized as one of Triple E's most innovative product introductions.

2012

#### Free Spirit SS

Leisure Travel Vans released the Free Spirit SS, a Sprinter Van chassis featuring a built-in slide-out. This innovative floorplan proved to be another very successful product innovation. 2015

#### 50th Anniversary

Leisure Travel Vans redesigned the exterior of its flagship Unity to a sleek European contoured fiberglass design.



2016

#### Wonder Launch

Leisure Travel Vans expanded its product offering with the introduction of the Wonder Class C built on the new Ford Transit chassis.



2022

#### **Murphy Bed Lounge**

Leisure Travel Vans launched a completely re-designed Murphy Bed floorplan, named the Murphy Bed Lounge, available on both the Unity and Wonder product lines. 2025

#### 60th Anniversary

When P.W. Enns founded
Triple E RV with his two sons-in-law
in 1965, little did he suspect
that four generations later,
the company would celebrate
sixty years as a family-owned
RV manufacturer. Despite
decades of industry change,
Triple E continues to honor its
founders' commitment to quality,
innovation, and customer service.





# Sixty years of RV innovation.

Celebrating 60 years of RV innovation and ingenuity, the 60<sup>th</sup> Anniversary Edition features an all-new exclusive Diamond White exterior and a modern take on interior finishes. Carrying the soft, light exterior palette inside, the 60<sup>th</sup> Anniversary Edition's interior features a host of design and décor upgrades that are exclusive to the package. Available exclusively for the 2025 model year, the 60<sup>th</sup> Anniversary Edition package will be optional on all Unity and Wonder models.



Diamond White Exterior Paint
The updated paint design and all-new
Diamond White exterior color provide a soft
backdrop of understated class.



Headrests
Exclusive 60<sup>th</sup> Anniversary badging carries into the interior on the captain's chair headrests.



Matte Black Hardware

Matte black hardware and fixtures complete the modern look.




Cool Ice Ultrafabrics®
Cool Ice Ultrafabrics® complement the bright and airy White Oak interior.



Anniversary Edition Badging
Subtle 60<sup>th</sup> Anniversary badging completes
the exterior, which is unique to the
Anniversary Edition.



Diamond-Quilted Upholstery
The diamond-quilted captain's chairs elevate
the cab area and give a subtle nod to
Triple E's longstanding use of diamonds in
its branding.



Mineral White Corian®
Solid surface Mineral White Corian® covers
the work surfaces of the galley.



Frosted Grey Upper Cabinetry
The Frosted Grey upper cabinet doors
balance the luxurious look of the
White Oak cabinetry.

# **Key Features**

















#### **Premium Finishes**

Smart, innovative designs mixed with premium materials is our idea of luxury. All Leisure Travel Vans are finished using only the most exceptional, premium-quality materials such as Ultrafabrics®, Corian®, and FENIX®.

#### **Curved Cabinetry**

Designed to flow with the lines of your Leisure Travel Van and make clever use of space, our signature curved cabinetry is found in all models and is available in multiple finishes.

#### **Premium Cabinetry Finishes**

Our premium cabinetry finishes lend a uniquely European design sensibility to your living space. Modern yet timeless, your cabinets will look great for years to come.

#### Optional FENIX® Matte Surfaces

The perfect combination of easy to care for and esthetically appealing, the FENIX® matte surfaces used throughout our interiors are scratch-resistant, anti-fingerprint, and anti-bacterial.

#### Corian® Solid Surfaces

Corian® solid surface countertops bring a touch of luxury to life on the open road and are easy to clean and resistant to staining.

#### Ultrafabrics® Upholstery

Relax into beautiful upholstery that you can trust to hold up through years of adventures and getaways. Ultrafabrics is a leading synthetic leather that resists staining, cracking, and general wear.

#### **LED Lighting Including Accent Lighting**

Interior and exterior LED lighting provides pure, bright light with long-lasting bulb life. In addition, integrated ceiling and floor accent lighting add mood and elegance.

#### Stunning Design

From contoured walls to frameless windows, everything about the European-inspired exterior design of a Leisure Travel Van is clean, stylish, and aerodynamic.

# **Key Features**











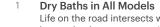


8









Life on the road intersects with the comforts you're used to at home, thanks to our commitment to a better RV bathroom. Enjoy a spacious, separate shower and modern toilet and vanity in every Leisure Travel Vans model.

#### Ducted Air Conditioning

Keep your cool wherever you may roam – the 13,500 BTU roof-ducted air conditioning system provides an even flow of cool air throughout the coach.

#### 3 Vacuum-Bonded Construction

Quality will always come first, and we build products that are meant to last. The walls, roofs, and floors of every Leisure Travel Van are vacuum-bonded and insulated, providing a solid foundation you can count on.

#### Murphy Bed Configurations

Unity MBL, MB, FX, RL, Wonder MBL, RL From our very first models to today's modern floorplans, innovative use of the Murphy bed has set our RVs apart. Whichever floorplan you choose, you'll find flexible living spaces and a surprising amount of space in a small footprint.

#### Leisure Lounge Systems

Unity MBL, MB, FX, CB\*, Wonder MBL Flexibility and comfort come standard with the patented Leisure Lounge Systems, allowing for custom lounge configurations for dining, working, or relaxing as you move through your day. At night, the large Murphy bed and customizable headrest take comfort to another level. \*Corner Bed option does not include a Murphy bed.

#### 6 Optional Inflatable Bed System

Unity TB, RL, Wonder RL, RTB

Accommodate overnight guests with the optional innovative bed system. In select models, your dinette, which comfortably seats four around a removable table, makes clever use of the front swivel chairs to conveniently convert into a bed.

#### An Abundance of Interior and Exterior Storage

We've strategically optimized every inch of all Leisure Travel Vans floorplans to offer you the most possible interior and exterior storage. Intelligent, accessible storage means you can bring your travel essentials – and maybe a few extra comforts – on your next adventure.

#### Table Mount System

Unity RL, TB, Wonder RL, RTB

Our innovative swiveling table mount system is strategically placed in multiple locations, allowing you to easily reconfigure your spaces to suit your needs.

#### Optional Integrated Exterior Table

Enjoy more time spent in the great outdoors with an optional integrated exterior table that makes cooking and eating outside even more convenient. When not in use, the table conveniently folds up to fit inside your exterior storage compartment.

#### O Pull-Out Pantry

The pull-out pantry system found in all Leisure Travel Vans models allows for convenient storage of spices, cooking supplies, groceries, and much more.

# **Key Features**



























#### 1 Legless Awning

The legless box awning with integrated LED lights and wind sensor makes setting up camp a breeze.

#### 2 Cooktop

Enjoy the comforts of a hot meal from the road with the two-burner, flush-mount LP cooktop. The glass cover allows for usable counter space when not in use.

#### 3 Truma Aventa Eco Air Conditioner

The ultra-quiet inverted Truma Aventa Eco perfectly balances cooling and humidity while minimizing noise in a contemporary, energy-efficient, low-profile design.

#### 4 12-V Compressor Refrigerator

The 12-V compressor refrigerator offers outstanding energy efficiency and cooling performance, offering stable cooling and impressive deep freezing down to –18 °C.

#### 5 Truma VarioHeat Furnace

Unity MBL, Wonder MBL
The Truma VarioHeat furnace ensures
comfort in all temperatures. In night mode,
the furnace runs reliably on the lowest, nearly
inaudible level, allowing you to sleep soundly.
Alternatively, by using the boost function,
airflow is increased significantly to heat up
your motorhome quickly.

#### 6 Truma AquaGo Comfort Plus Water Heater

Enjoy the comfort and luxury of instant, constant, and continuous hot water from every tap, thanks to the Truma AquaGo Comfort Plus water heating system, standard on all Leisure Travel Vans models.

#### 7 Roof Vents

Ensuring fresh air inside the coach, all Leisure Travel Vans feature a fan in both the galley and lavatory.

#### Day-Night Roller Shades

Unity

Regulate interior temperatures and ensure daytime privacy without compromising the view with Day Shades. Sleep well with Night Shades in a blackout fabric that blocks 100% of the light at night.

#### Skylight

Drawing in an abundance of natural light and fresh air if desired, the large opening skylight features an integrated screen and shade.

#### 10 Stainless Steel Galley Sink

When cooking or washing up, you'll love the large 16-inch-diameter galley sink, complimented by a stylish high-arc faucet. It's another way we bring the comforts of home to RV life.

#### 11 Smart Lithium Battery System

Embrace an extra level of carefree with a standard lithium battery. With more usable capacity, maintenance-free operation, and a longer lifespan, you'll spend less time thinking about your battery levels and more time exploring.

#### 12 **3000-W Inverter**

The 3000-W Pure Sine Wave Inverter provides plenty of capacity for running your 120-V devices, as well as an inverted microwave plug.

#### 13 Auto Generator Start

Set the generator to turn on automatically according to your set preferences. Autostart can be activated by a set temperature, battery voltage, or timer.

#### Battery Monitoring

See your battery's charge percentage with the new state-of-charge functionality.

#### 

New for 2025, the updated, more efficient MPPT solar controller allows you to conveniently monitor the output of the optional 200-W or 400-W solar panels via the RV's touchscreen control panel or mobile app.

# Smart Surge Protector with Transfer Switch

The upgraded smart surge protector with transfer switch protects your LTV from sudden power surges or voltage spikes, as well as automatically transfers AC power sources when required. Best of all, all of this can be conveniently monitored from the touchscreen control panel.

#### **Chassis Features**

### UNITY

Built on the

### Mercedes-Benz Sprinter

Cab Chassis 3500



#### Chassis & Powertrain

- ♦ 11,030 lb Gross Vehicle Weight Rating
- ♦ 170" Wheelbase
- 2.0-L Turbocharged I-4 Diesel,
   208 hp and 332 ft·lb
- ♦ 9G-Tronic Automatic Transmission
- ♦ Fuel Tank 24.5 US gallons
- Speed-Sensitive Electric Power Steering

#### **Exterior Features**

- Alcoa Dura-Bright® Aluminum Wheels (4 Wheels Dura-Bright, All 6 Aluminum)
  - Optional
- ♦ Chrome Grille Package
- Front Fog Lamps With Cornering Light Function
- Heated and Electrically Adjustable Exterior Mirrors
- High Beam Assist
- ♦ LED High Performance Headlamps
- Wet Wiper System with Rain Sensor

#### Interior Features

- Digital Rearview Mirror
- Driver-Side and Passenger-Side Seat Swivels
- Heated and Powered Comfort Driver and Passenger Seats with Lumbar Support
- Instrument Cluster with Color Display
- Leather Multifunction Steering Wheel
- MBUX Multimedia System –
   Touchscreen with Intelligent Navigation
- SiriusXM Satellite Radio Ready
- Wireless Charging Tray

#### Safety & Security

- Active Brake Assist
- Active Distance Assist Distronic
- Active Lane-Keeping Assist
- Adaptive Cruise Control
- Attention Assist
- Crosswind Assist
- Emergency Call System Ready
- Hill Start Assist
- HOLD Function
- Load-Adaptive Electronic Stability Program (ESP)
- Speed-Sensitive Electric Power Steering (EPS)
- Traffic Sign Assist

#### Mercedes-Benz Sprinter



11,030 lb GVWR	2-L Turbocharged Diesel		
208 hp and 332 ft·lb Horsepower and Torque	170" Wheel Base		
Transmission	9G-Tronic Automatic Transmission		
All-Wheel-Drive	-		
Advanced Active Safety Features	~		
Tire Pressure Monitoring System (TPMS)	-		
Headlamps	LED High Performance		
Front Fog Lights	<b>✓</b>		
Aluminum Wheels	Optional		
Electric Power Assisted Steering	<b>✓</b>		
Multimedia System	MBUX Multimedia System		
Apple CarPlay and Android Auto	~		
Driver-Side & Passenger-Side Seat Swive	ls 🗸		
Power & Heated Captain's Chairs	<b>✓</b>		
Ultrafabrics® Driver & Passenger Seats	<b>✓</b>		



### WONDER

Built on the

#### **Ford Transit**

Cutaway T-350 Chassis

#### **Ford Transit**



11,000 lb GVWR	3.5-L EcoBoost V6 Gas Engine		
310 hp and 400 ft·lb Horsepower and Torque	178" Wheel Base		
Transmission	10-speed Automatic Transmission		
All-Wheel-Drive	Optional		
Advanced Active Safety Features	~		
Tire Pressure Monitoring System (TPMS)	~		
Headlamps	High-Intensity Discharge (HID)		
Front Fog Lights	~		
Aluminum Wheels	Standard		
Electric Power Assisted Steering	<b>✓</b>		
Multimedia System	SYNC® 4 Navigation System		
Apple CarPlay and Android Auto	~		
Driver-Side & Passenger-Side Seat Swive	els 🗸		
Power & Heated Captain's Chairs	-		
Ultrafabrics® Driver & Passenger Seats	~		

#### Chassis & Powertrain

- ♦ 11,000 lb Gross Vehicle Weight Rating
- ♦ 178" Wheelbase
- ♦ 3.5-L EcoBoost® V6, 310 hp, and 400 ft·lb
- 10-Speed Automatic Overdrive with Selectshift®
- Electric Power Assisted Steering
- Fuel Tank Capless Fuel Fill, 25 US gallons
- Optional Intelligent All-Wheel Drive
- Remote Start

#### **Exterior Features**

- 16" Heavy-Duty Forged Aluminum Wheels Standard
- Auto High-Beam Headlamps
- Automatic Rain-Sensing Windshield Wipers
- Front Fog Lamps
- High-Intensity Discharge (HID) Headlamps
- Manual Folding Heated Mirrors

#### Interior Features

- Driver-Side and Passenger-Side Seat Swivels
- Instrument Cluster with Color Display
- SiriusXM Satellite Radio Ready
- SYNC® 4 Multimedia System –
   12" Colored Multi-Function Touch Screen with Navigation

#### Safety & Security

- ♦ 4-Wheel Anti-Lock Braking System (ABS)
- Ford Co-Pilot360™ Adaptive Cruise Control, Forward Collision Warning, Intelligent Adaptive Cruise Control, Intersection Assist, Lane-Keeping System, Post-Collision Braking
- Pre-Collision Assist with Automatic Emergency Braking
- Securilock Passive Anti-Theft System with Engine Immobilizer
- Side Wind Stabilization
- SOS Post-Crash Alert System Ready
- Tire Pressure Monitoring System (TPMS)

Image for illustration purposes only. Specifications are based on the 2024MY Ford Transit.

Due to ongoing supply constraints, some Ford Transit features listed may not be available on all chassis.





# Floorplans







FX | U24FX

Murphy Bed Lounge | U24MBL Murphy Bed | U24MB







Corner Bed | U24CB (Shown with Dinette+)

Rear Lounge | U24RL

Twin Bed | U24TB



Unity Murphy Bed Lounge | U24MBL

# The next-generation Murphy Bed.



The next-generation Murphy Bed Lounge offers a completely reimagined layout based on LTV's original Unity Murphy Bed model. Available on both the Unity and Wonder product lines, the Murphy Bed Lounge features a redesigned, patented Leisure Lounge system, a redesigned modern interior, and a host of new premium components.

Build your Unity Murphy Bed Lounge







- Ford or Mercedes-Benz. Gas or diesel. With the Murphy Bed Lounge on both the Unity and Wonder product lines, you can now choose your preferred chassis.
- The redesigned, patented Leisure Lounge system offers upgraded dual reclining chairs, an updated dinette table system, and a large, panoramic window, drawing in an abundance of natural light in both day and night modes.
- ♦ The Murphy bed features a comfortable, nearly king-sized (65-inch × 74-inch) sleeping area.
- The updated living area features a relocated entrance door, offering unobstructed views of the campsite from the large picture window directly across the Leisure Lounge.
- The spacious lavatory includes a large 34-inch × 34-inch corner shower with curved glass door, a vanity featuring Corian® inset with integrated storage, LED accent lighting, and a skylight.
- Interior finishes include luxurious and durable Ultrafabrics® upholstery and Corian® countertops.





Unity Murphy Bed | U24MB

# Unparalleled style and comfort.



Build your Unity Murphy Bed

Sleep soundly on a luxurious, nearly king-sized Murphy bed. Come morning, enjoy a complete living space featuring the patented and innovative Leisure Lounge Plus system, a pop-up 40-inch smart LED TV, elegant curved European cabinetry throughout, and a washroom to make any Class A envious. Any way you look at it, the Unity Murphy Bed is one big "little" motorhome.











- The Murphy bed features a comfortable, nearly kingsized (68-inch × 76-inch) sleeping area.
- Interior finishes include luxurious and durable
   Ultrafabrics\* upholstery and Corian\* countertops.
- The spacious lavatory includes a large 34-inch × 34-inch corner shower with curved glass door, Corian<sup>®</sup> inset with integrated storage, LED accent lighting, and skylight.
- An optional Overhead Cabinet Door Upgrade is available in Bianco White FENIX\*.
- The innovative Leisure Lounge Plus system features dual oversized Ultrafabrics® swivel power recliners.
- The Leisure Lounge Plus system features multiple configurations for dining, relaxing, and sleeping.







Unity FX | U24FX

Eat. Sleep. Drive. Explore.



The 2025 Unity FX features a completely redesigned patented Leisure Lounge System with upgraded dual reclining chairs, an updated dinette table system, and a full-time panoramic window. A second rear lounge with a residential-style sectional sofa provides even more living, working, and entertainment space, even while the luxurious Murphy bed is used. Wherever and however you explore, the Unity FX will fill every moment with comfort.











- ♦ The innovative Leisure Lounge System offers multiple configurations for dining, relaxing, and sleeping.
- ♦ The Murphy bed features a comfortable, nearly kingsized (65-inch × 74-inch) sleeping area and additional storage compartments.
- In the rear lounge, a residential-style sectional sofa includes an integrated ottoman that serves as the perfect footrest, coffee table, or even a flip-up work desk.
- An optional Overhead Cabinet Door Upgrade is available in Bianco White FENIX®.
- Interior finishes include luxurious and durable Ultrafabrics® upholstery and Corian® countertops.
- ♦ In the dry bath, a clever two-stop door provides more floor space where you need it.





Unity Corner Bed | U24CB

# Miles from ordinary.



Build your Unity Corner Bed

The Unity Corner Bed offers all of the comforts and features you would expect to find in a much larger coach in just over 25 feet. The all-new Dinette+ provides the perfect seating area for dining and entertaining, converting to an impressive  $67" \times 76"$  bed for overnight guests. The spacious galley features high-end finishes and a pull-out pantry, and in the rear, a comfortable full-time bed welcomes you to rest. No matter where you travel, you'll feel at home with the Unity Corner Bed.












- Up to four seat belts allow you to safely accommodate friends or grandkids on your travels.
- ♦ The full-time rear corner bed features a comfortable, nearly queen-sized (52-inch × 76-inch) mattress.
- The new, extendable Dinette+ benches pull out to create twin beds or a 67-inch × 76-inch queen bed.
- Enjoy flexible entertainment via TVs in both the front living area and rear bedroom area.
- The new Dinette+ system features a larger picture window, an improved table lift system, and integrated storage cubbies on either side of the slide-out.
- Interior finishes include luxurious and durable Ultrafabrics® upholstery and Corian® countertops.
- Utilize the space beneath the Dinette+ benches to store oversized, bulkier items.
- Optional Leisure Lounge sytem features dual reclining chairs with power footrests and backrests.







Unity Rear Lounge | U24RL

# Where luxury and nature meet.



Build your Unity Rear Lounge

The Unity Rear Lounge features an innovative layout with two unique multi-purpose living spaces, creating a coach that easily adapts to your lifestyle and needs. Adjacent to the generous galley, find a removable front dinette that comfortably seats four and easily converts to a second bed (optional) for overnight guests. At the rear, a residential-style sectional sofa with two built-in lounge chairs and near floor-to-ceiling windows transforms into a luxurious master bedroom, thanks to a modern Murphy bed system.











- The spacious rear living area is equipped with a 32-inch TV and sound bar, and a sectional sofa with two power recliner seats.
- Near floor-to-ceiling windows provide an abundance of natural light and immersive views during the day, and a range of accent lighting creates ambiance after dark.
- A 58-inch × 74-inch Murphy bed transforms the rear into a luxurious master bedroom.
- A centralized touchscreen display or mobile app can be used to control lighting, heating and cooling, tank and battery level monitoring, and more.
- Cooking enthusiasts will enjoy the generous galley with a large countertop, flip-down extension, and premium appliances.
- The front dinette comfortably seats four around a removable table and conveniently converts into an optional bed system.



Unity Twin Bed | U24TB

# Creatures of comfort.



Build your Unity Twin Bed

The Unity Twin Bed is ready for whatever the day brings, from morning to night or even an indulgent afternoon nap. With the choice of a full-sized or twin beds, a great night's sleep or a comfortable place to relax is ready when you are. At the front of the coach, find a comfortable living area with a removable dinette table and spacious galley. Completed with a three-piece dry bath and extensive storage throughout, the Unity Twin Bed makes an ideal touring coach for those extended journeys.









- The standard Leisure Lounge Express converts from a dining area with two seats to a cozy chaise lounge with ease.
- An optional overhead cabinet door upgrade is available in Bianco White FENIX®.
- The optional 45-inch × 88-inch inflatable bed can be used to convert the front dinette into an additional sleeping area.
- The galley features a deep stainless steel sink, a two-burner cooktop, and a spacious fridge/freezer.
- A convenient rear pass-through storage compartment and outstanding 60 cubic feet of exterior storage makes packing easy.
- A centralized touchscreen display or mobile app can be used to control lighting, heating and cooling, tank and battery level monitoring, and more.

### Cabinetry





White Oak shown with Bianco White FENIX® Cabinetry Upgrade

Rift Oak

# **Upholstery**Captain's chair shown.



Dove Ultrafabrics®



Sand Ultrafabrics®



Clay Ultrafabrics®



Cool Ice Ultrafabrics® 60<sup>th</sup> Anniversary Edition





Mocha shown with Bianco White FENIX® Cabinetry Upgrade

### Countertops



Antarctica Corian®

Concrete Corian®



Mineral White Corian® 60<sup>th</sup> Anniversary Edition

# Cabinetry Upgrade



Bianco White FENIX®



Frosted Grey 60<sup>th</sup> Anniversary Edition

### Wheels



Standard Steel Wheels With Wheel Simulators



Optional
Alcoa Dura-Bright®
Aluminum Wheels
All 6 Aluminum Wheels,
4 Dura-Bright® Wheels

# **Exterior Paint Options**





Euro Sport Silver



Diamond White





Glacier Atlantic Blue





Graphite Shadow

Only available on the 60<sup>th</sup> Anniversary Edition







White Suede Champagne

### **Options**



Rigid Solar Panels with Control Panel 200 W or 400 W



Auto-Acquisition Satellite Dish

Alcoa Dura-Bright® Aluminum Wheels All 6 Aluminum, 4 Dura-Bright® Wheels



**3.6 kW LP Generator**Auto Start and Auto Changeover Switch



Safe



Macerator Sewage Discharge With Manual Disconnect



Cabinetry Upgrade
FENIX® Matte Overhead Cabinet Doors



**Keyless Coach Entrance Door**Lock and Unlock with the Chassis Key Fob



4-Point Self-Leveling Jacks







**Exterior Table** 



60th Anniversary Edition Package



Inflatable Bed for Front Dinette  $45" \times 88"$  Sleeping Area (RL, TB)



All-New Leisure Lounge System (CB)



Removable Front Table
Between Captain's Chairs (MBL, MB, FX, CB)



Additional Smart Lithium Battery 270-Ah 12-V with Internal Heating System (540-Ah total)

#### Chassis\* Mercedes-Benz Sprinter 3500 Dual Rear Wheel Chassis (170" Wheelbase, 11,030 lb GVWR), 2.0-L Turbocharged I-4 Diesel (208 hp, 332 ft·lb Torque) with

Adaptive Cruise Control

9G-Tronic Auto Transmission

Air Conditioning

Alternator - 250 A

Chrome Grille

Concealed Locking Fuel Filler

Digital Rear View Mirror

Driver and Passenger Exterior Courtesy Light

Driving Assist Package with Rain Sensing Wiper Assist, Active Braking Assist, Lane Keeping Assist, Traffic Sign Assist

**Electronic Stability Control** 

Integrated Fog Lamps with Cornering Light Function

Leather-Wrapped Multifunctional Steering Wheel with Tilt/Telescopic Function

LED Headlamps with High Beam Assist

MBUX Touchscreen Multimedia Center with AM/FM, Navigation, Voice Control, Smart Phone Integration, and Rear-View Camera

Power Windows and Door Locks

Power/Heated Exterior Mirrors with Convex and Turn Signal

Power/Heated Ultrafabrics® Cab Seats with Armrests. Adjustable Lumbar Support, Recline, and Swivel Bases

Privacy Drape in Cab

Rear Hitch Receiver with 7-Pin Connector

Removable Rubber Floor Mat

Wheel Simulators

\*Some Mercedes-Benz Sprinter features listed may not be available on all chassis.

#### Vehicular

2-Year Roadside Assistance

Chassis Battery Disconnect

Powder Coated Steel **Undercarriage Support Structure** 

#### Construction

Dinette Slide-Out (MBL, MB, FX, CB)

Frameless Tinted All-Glass Awning Style Windows

Vacuum-Bonded, Aluminum-Framed Insulated Contoured Sidewalls with Fiberglass Exterior

Vacuum-Bonded, Aluminum-Framed Insulated Domed Roof with Fiberglass Exterior

Vacuum-Bonded, Steel-Framed Insulated Floor with Composite Exterior

#### Exterior

Chrome Automotive-Style "LTV" Branding

Contoured Entrance Door with Screen Door and Window

Contoured Fiberglass Baggage Doors with Top Continuous Hinge and Draw Tight Latches

Illuminated Assist Handle

Large Exterior Storage Compartment with Lights (MBL, MB)

Large Pass-Through Exterior Storage Compartment with Light (TB)

LED Patio Light

Painted Color-Matched Front Bumper

Painted Fiberglass Running Boards and Flares

Painted Full Body with Clear Coat

Powered Retractable Entrance Step Water Pump Switch in Utility Center

Interior

Coach Floor Extension

Curved Soft Close Overhead Cabinetry Doors with Hidden Catch

Day/Night Roller Shades

Dry Chemical Fire Extinguisher

Full Extension Ball Bearing Soft Close Drawer Tracks

Illuminated Assist Handle

LED Above-Cabinet Hidden Accent Lighting with Dimmer

LED Ceiling Light Panels with Dimmer in Bedroom and Living Areas

LED Recessed Strip Lighting Under Overhead Cabinets with Dimmer

Opening Skylight with Screen and Shade

Smoke, LP, and CO Detectors

Soft Vinyl Ceiling Headliner Tile Look Vinyl Flooring Throughout

Ultrafabrics® Wrapped Valances

#### **Furniture**

(MB, FX, CB, TB)

Ultrafabrics® Booth Dinette+ with Easy-Lift Table (CB)

Ultrafabrics® Leisure Lounge Express Dinette (RL, TB)

Ultrafabrics® Leisure Lounge System Dinette with Flexible Seating and Dining Arrangements (MBL, FX)

Ultrafabrics® Leisure Lounge Plus Dinette with Flexible Seating and Dining Arrangements (MB)

Ultrafabrics® Rear Sofa with 2 Power Recliners (RL)

Ultrafabrics® Rear Sofa with Hidden Table and Ottoman (FX)

#### Galley

Accessory Rail

Compressor Refrigerator Freezer -Double Door, 6.2 ft<sup>3</sup>

Contoured Solid Surface Corian® Countertop

Convection Microwave Oven

Countertop Extension (MB, RL, TB)

Flush Mount LP Cooktop with Hinged Glass Cover

Garbage Can (MBL, MB, RL, TB)

Pull Out Pantry

Stainless Steel Backsplash

Stainless Steel Undermount Sink with Sink Cover

#### Lavatory

Accessory Rail

Ceramic Foot Flush Toilet with Hand Sprayer (MB, FX, CB)

Ceramic Macerator Toilet (MBL, RL, TB)

Curved Glass Shower Door (MBL, MB)

Flip Down Towel Bar in Shower

Grab Handle in Shower

Medicine Cabinet with Towel Bar (MB, FX, CB, RL, TB)

Retractable Self Cleaning Shower Screen (FX, CB, RL, TB)

Robe Hook in Shower

Shower with Integrated Storage

Shower Skylight

Sink - Solid Surface Seamless (MB)

Sink - Stainless Steel Undermount (MBL, FX, CB, RL, TB)

Water Pump Switch in Lavatory

#### Entertainment

Exterior Cable TV Hookup

Mobile Data/Wi-Fi Extender with Integrated TV Antenna

Satellite Dish Pre-Wire

USB-A/USB-C Outlets in Bed and Living Areas

#### Heating, Ventilating, and Air Conditioning

Air Conditioner – Truma Aventa Eco 13.500 BTU Ducted

Furnace - 19,000 BTU (MB, FX, CB, RL, TB)

Furnace - Truma Varioheat (MBL)

Lavatory Fan and Galley Fan

#### Electrical

120-V GFCI Protected Receptacles (Patio, Galley, and Lavatory)

12-V Battery Disconnect

3000-W Pure Sine Inverter with up to 150-A Battery Charger

30' Power Cord - 30 A

Multiplex Wiring Control System

Surge Protector with Transfer Switch

#### Plumbing and LP Systems

Antifreeze Pick Up Kit

Black Tank Flushing System

Contained Sewer Hose

**Exterior Shower** 

In-line Shower Vacuum Breaker (MBL, MB, FX, CB, RL)

Integrated Shower Vacuum Breaker

Liquid Propane Tank

Multiple Water Pump Switches

Quick Connect Exterior Accessory LP Outlet

Tank Level and Battery Voltage Monitorina

Truma AquaGo Comfort Plus Water Heater

Water Filtration System Water Heater Bypass Valve

Water Selector Valve (City Water or Water Tank Fill)

#### **Awning Packages**

Powered Legless Box Awning with Wind Sensor and LED Lights

Slide Topper Awning (MBL, MB, CB, FX)

#### Certification

Canadian Certification -Mandatory for Canada

**RVIA Certification** 

#### Warranty

Mercedes-Benz - Basic Limited 3 Years/60,000 km (36,000 miles)

Mercedes-Benz Engine -Powertrain Limited 5 Years/160,000 km (100,000 miles)

Triple E RV -2 Year Limited Coverage/ 40,000 km (24,000 miles)

#### **Optional Equipment**

Alcoa Dura-Bright® Aluminum Wheels (6) - Outer 4 Dura-Bright® Finished

Battery Upgrade - Additional 270-Ah 12-V Smart Lithium with Internal Heating System (540-Ah total)

Exterior Ladder

**Exterior Table** 

Front Dinette Inflatable Mattress Kit (RL, TB)

Generator - 3.6-kW Onan LP with Auto Start and Auto Changeover Switch

Integrated Shower Vacuum Breaker

Jacks - 4 Point Leveling System

Keyless Coach Entrance Door with Remote Fob

Macerator - Termination with Manual Disconnect

Overhead Cabinet Door Upgrade -Bianco White FENIX® Matte

Removable Table between Captain's Chairs (MBL, MB, FX, CB)

Safe

Satellite - Auto Acquisition Winegard Road Trip 4 (DirectSD, DishHD, BellHD)

Solar Panels - 200 W Rigid Low Profile with Control Panel

Solar Panels - 400 W Rigid Low Profile with Control Panel

Ultrafabrics® Leisure Lounge System Dinette with Flexible Seating and Dining Arrangements (CB)



Height Including Air Conditioning 10' 6" (3,200 mm)



Wheelbase: 170" (4,326 mm)

Width: 7' 11" (2,416 mm)

Overall Length: 25' 1" (7,645 mm)

Specifications	U24MBL	U24MB	U24FX	U24CB	U24RL	U24TB
Gross Vehicle Weight Rating	11,030 lb (5,003 kg)	11,030 lb (5,003 kg)	11,030 lb (5,003 kg)	11,030 lb (5,003 kg)	11,030 lb (5,003 kg)	11,030 lb (5,003 kg)
Wheelbase	170" (4,326 mm)	170" (4,326 mm)	170" (4,326 mm)	170" (4,326 mm)	170" (4,326 mm)	170" (4,326 mm)
Length	25′ 1″ (7,645 mm)	25′ 1″ (7,645 mm)	25' 1" (7,645 mm)	25′ 1″ (7,645 mm)	25' 1" (7,645 mm)	25' 1" (7,645 mm)
Width	7' 11" (2,416 mm)	7' 11" (2,416 mm)	7' 11" (2,416 mm)	7' 11" (2,416 mm)	7' 11" (2,416 mm)	7' 11" (2,416 mm)
Height Including Air Conditioning	10' 6" (3,200 mm)	10' 6" (3,200 mm)	10' 6" (3,200 mm)	10' 6" (3,200 mm)	10' 6" (3,200 mm)	10' 6" (3,200 mm)
Interior Height	6′ 5″ (1,958 mm)	6' 5" (1,958 mm)	6' 5" (1,958 mm)	6' 5" (1,958 mm)	6' 5" (1958 mm)	6' 5" (1,958 mm)
Fresh Water Capacity	25.6 US gal (97 L)	25.6 US gal (97 L)	25.6 US gal (97 L)	36.5 US gal (138 L)	25.6 US gal (97 L)	36.5 US gal (138 L)
Grey Holding Tank Capacity	35 US gal (133 L)	35 US gal (133 L)	35 US gal (133 L)	35 US gal (133 L)	35 US gal (133 L)	35 US gal (133 L)
Black Holding Tank Capacity	30.6 US gal (116 L)	30.6 US gal (116 L)	30.6 US gal (116 L)	30.6 US gal (116 L)	30.6 US gal (116 L)	30.6 US gal (116 L)
Fuel Capacity	24.5 US gal (93 L)	24.5 US gal (93 L)	24.5 US gal (93 L)	24.5 US gal (93 L)	24.5 US gal (93 L)	24.5 US gal (93 L)
Propane Capacity*	15.8 US gal (59.8 L)	15.8 US gal (59.8 L)	15.8 US gal (59.8 L)	15.8 US gal (59.8 L)	15.8 US gal (59.8 L)	15.8 US gal (59.8 L)
Primary Bed	Manual Murphy Bed (65" × 74" Sleeping Area)	Manual Murphy Bed (68" × 76" Sleeping Area) with Adjustable Backrests	Manual Murphy Bed (65" × 74" Sleeping Area) with Adjustable Backrests	Corner Bed (52" × 76" Sleeping Area) with Decorative Bedspread	Manual Murphy Bed (58" × 74" Sleeping Area)	Twin Bed/King Bed (2-34"×76" or 1-88"×76" Sleeping Area) with Decorative Bedspreads
Secondary Bed	-	-	-	Ultrafabrics® Booth Dinette+ with Easy Lift Table (67" × 76" Sleeping Area)	Optional Inflatable Bed for Front Dinette (45" × 88" Sleeping Area)	Optional Inflatable Bed for Front Dinette (45" × 88" Sleeping Area)
Primary TV	40" Smart TV with TV Lift, Sound Bar, and Subwoofer	40" Smart TV with TV Lift, Sound Bar, and Subwoofer	27" Smart TV with Sound Bar	27" Smart TV with Sound Bar	32" Smart TV with Sound Bar	27" Smart TV with Sound Bar
Secondary TV	Optional 40" Exterior Smart TV	-	24" Smart TV	24" Smart TV	27" Smart TV with Sound Bar	24" Smart TV
Exterior Storage Capacity	40 ft <sup>3</sup> (1130 L)	39 ft³ (1114 L)	26 ft³ (726 L)	31 ft³ (878 L)	23 ft <sup>3</sup> (656 L)	57 ft³ (1607 L )

<sup>\*</sup>Actual filled propane tank capacity is 80% of listing due to overfilling prevention device on tank.

Exterior storage capacity is approximate. Please visit leisurevans.com for a comprehensive list of standard & optional equipment.





## Floorplans



Murphy Bed Lounge | W24MBL









Rear Twin Bed | W24RTB







Wonder Murphy Bed Lounge | W24MBL

# The next-generation Murphy Bed.



The next-generation Murphy Bed Lounge offers a completely reimagined layout based on LTV's original Unity Murphy Bed model. Available on both the Unity and Wonder product lines, the Murphy Bed Lounge features a redesigned, patented Leisure Lounge system, a redesigned modern interior, and a host of new premium components.

Build your Wonder Murphy Bed Lounge









- Ford or Mercedes-Benz. Gas or diesel. With the Murphy Bed Lounge on both the Unity and Wonder product lines, you can choose your preferred chassis.
- The redesigned, patented Leisure Lounge system offers upgraded dual reclining chairs, an updated dinette table system, and a large, panoramic window, drawing in an abundance of natural light in both day and night modes.
- First Wonder floorplan to feature a slide-out room and ducted air conditioning.
- The Murphy bed features a comfortable, nearly kingsized (65-inch × 74-inch) sleeping area.
- Interior finishes include luxurious and durable
   Ultrafabrics® upholstery and Corian® countertops.
- The updated living area features a relocated entrance door, offering unobstructed views of the campsite from the large picture window directly across the Leisure Lounge.
- The spacious lavatory includes a large 34-inch × 34-inch corner shower with curved glass door, a vanity featuring Corian® inset with integrated storage, LED accent lighting, and a skylight.



Wonder Rear Lounge | W24RL

# Where luxury and nature meet.



Build your Wonder Rear Lounge

Built on the impressive Ford Transit Chassis, the Wonder Rear Lounge features an innovative layout with two unique multi-purpose living spaces, creating a coach that easily adapts to your lifestyle and needs. Adjacent to the generous galley, find a removable front dinette that comfortably seats four and easily converts to a second bed (optional) for overnight guests. At the rear, a residential-style sectional sofa with two built-in lounge chairs and near floor-to-ceiling windows transforms into a luxurious master bedroom, thanks to a modern Murphy bed system.







- The spacious rear lounge area is equipped with a 27-inch TV with sound bar, and sectional sofa with two power recliner seats.
- Three oversized, expansive rear windows offer an abundance of natural light and immersive views of the outdoors.
- A 58-inch × 74-inch Murphy bed transforms the rear into a luxurious master bedroom.
- The large galley makes cooking on the road a joy, thanks to a generous Corian® countertop with flipdown extension, deep stainless steel sink, and premium appliances.
- The front dinette comfortably seats four around a removable table and conveniently converts into an optional bed system.
- A centralized touchscreen display or mobile app can be used to control lighting, heating and cooling, tank and battery level monitoring, and more.







Wonder Rear Twin Bed | W24RTB

# Designed for adventure.



Build your Wonder Rear Twin Bed

The Wonder Rear Twin Bed completely reimagines what's possible in a sub-25-foot floorplan, offering a separate bedroom at the rear with convertible twin beds that can be joined to create one large bed. A full-size three-piece lavatory with an enclosed shower and one of the largest galleys in the Leisure Travel Vans lineup further enhances comfort and livability. Finally, the Wonder Rear Twin Bed takes exploring to another level with an exterior pass-through garage.












- The convenient pass-through, garage-style exterior storage is large enough to fit two full-sized bicycles and much more, so you can bring everything you need to explore with ease.
- The convertible 32-inch × 74-inch twin beds can be moved together to form a large bed that is wider than a residential queen-sized bed.
- An optional integrated side-mount exterior table makes dining and entertaining outdoors even more convenient, and easily folds for neat storage in the garage when not in use.
- Ingenious deep, hanging wardrobes are conveniently located beneath each twin bed.
- A centralized touchscreen display or mobile app can be used to control lighting, heating and cooling, tank and battery level monitoring, and more.
- The generous galley features a flip-down Corian® countertop extension, deep stainless steel sink, two-burner cooktop, and a spacious fridge/freezer.

### Cabinetry







Rift Oak

### Upholstery

Captain's chair shown.



Dove Ultrafabrics®



Sand Ultrafabrics®



Clay Ultrafabrics®




Cool Ice Ultrafabrics® 60<sup>th</sup> Anniversary Edition





Mocha shown with Bianco White FENIX® Cabinetry Upgrade

# Countertops



Antarctica Corian® Concrete Corian®



Mineral White Corian® 60<sup>th</sup> Anniversary Edition

### **Cabinetry Upgrade**



Bianco White FENIX®



Frosted Grey
60th Anniversary Edition

### **Fabric**



Bedding

### Wheels



Aluminum Alloy Wheels Standard

### **Exterior Paint Options**





Euro Sport Silver



Diamond White





Glacier Atlantic Blue





Graphite Shadow

Only available on the 60<sup>th</sup> Anniversary Edition







White Suede Champagne

### **Options**



Ford Transit Chassis with Intelligent All-Wheel Drive



**Auto-Acquisition Satellite Dish** 



Macerator Sewage Discharge With Manual Disconnect



Removable Front Table Between Captain's Chairs (MBL)



Inflatable Bed for Front Dinette 45" × 88" Sleeping Area (RL, RTB)




**Rigid Solar Panels with Control Panel** 200 W or 400 W







**Exterior Table** 



60th Anniversary Edition Package



Cabinetry Upgrade FENIX® Matte Overhead Cabinet Doors



Keyless Coach Entrance Door Lock and Unlock the Coach Entrance Door with the Chassis Key Fob



Additional Smart Lithium Battery 270-Ah 12-V with Internal Heating System (540-Ah total)

#### Chassis\*

Ford Transit Dual Rear Wheel Chassis (178" Wheelbase, 11,000 lb GVWR), 3.5-L EcoBoost V6 Gas (310 hp, 400 ft-lb Torque) with 10-Speed Automatic Transmission, Tow Haul Mode. Available with Optional Intelligent All-Wheel Drive (AWD).

Adaptive Cruise Control

Air Conditioning

Alternator - 250 A

Aluminum Alloy Wheels

Concealed Locking Fuel Filler

Driver and Passenger Exterior Courtesy Light

Fog Lamps

**HID Headlamps** 

Illuminated Sun Visors

Leather-Wrapped Multifunctional Steering Wheel with Tilt/ Telescopic Function

Post Collison Braking, Pre-Collision Assist with Auto Emergency Braking, Auto High Beam Headlamps, Lane Keeping System, Forward Collision Warning and Side Curtain Airbag

Power Windows and Door Locks

Power/Heated Exterior Mirrors with Convex and Turn Signal

Privacy Drape in Cab

Rear Hitch Receiver with 7-Pin Connector

Rear-View Mirror

Removable Carpeted Floor Mat

SYNC® 4 12" Touchscreen Multimedia Center with AM/FM, SiriusXM, Navigation, and Rear-View Camera

Tire Pressure Monitoring System

Ultrafabrics® Cab Seats with Armrests, Adjustable Lumbar Support, Recline, 4-Way Manual, Swivel Bases

\*Some Ford Transit features listed may not be available on all chassis.

#### Vehicular

2-Year Roadside Assistance

Powder Coated Steel and Aluminum Undercarriage Support Structure

#### Construction

Dinette Slide-Out (MBL)

Frameless Tinted All Glass Awning-Style Windows

Vacuum Bonded Aluminum Framed Insulated Contoured Sidewalls with Fiberglass Exterior

Vacuum Bonded Aluminum Framed Insulated Domed Roof with Fiberglass Exterior

Vacuum Bonded Aluminum Framed Insulated Floor with Composite Exterior

#### Exterior

Chrome Automotive-Style "LTV" Branding

Contoured Entrance Door with Screen Door and Window

Contoured Fiberglass Baggage Doors with Top Continuous Hinge and Draw Tight Latches

Illuminated Assist Handle

Large Exterior Storage Compartment with Lights (MBL)

Large Pass-Through Exterior Storage Compartment with Bicycle/Cargo Slide (RTB)

LED Patio Light

Painted Color-Matched Front Bumper

Painted Fiberglass Running Boards and Flares

Painted Full Body with Clear Coat
Powered Retractable Entrance Step
Water Pump Switch in Utility Center

#### Interior

Coach Floor Extension

Curved Soft Close Overhead Cabinetry Doors with Hidden Catch

Dry Chemical Fire Extinguisher

Full-Extension Ball Bearing Soft-Close Drawer Tracks

Illuminated Assist Handle

LED Aisle Lighting and Hidden Accent Lights Above Cabinet with Dimmer

LED Ceiling Light Panels with Dimmer in Bedroom and Living Areas

LED Recessed Strip Lighting with Dimmer Under Overhead Cabinets

Opening Skylight with Screen and Shade

Roller Shades

Smoke, LP, and CO Detectors

Soft Vinyl Ceiling Headliner

Tile-Look Vinyl Flooring Throughout

#### **Furniture**

Ultrafabrics® Dinette with Flexible Seating/Dining Arrangements (RL, RTB)

Ultrafabrics® Leisure Lounge System Dinette with 2 Power Recliners and Easy Lift Table (MBL)

Ultrafabrics® Rear Sofa with 2 Recliners (RL)

#### Galley

Accessory Rail

Built-In Dish Drainer (MBL)

Compressor Refrigerator Freezer – Double Door, 6.2 ft<sup>3</sup>

Contoured Solid Surface Corian® Countertop

Convection Microwave Oven

Countertop Extension (RL, RTB)

Countertop Small Appliance Storage Compartment (MBL)

Flush Mount LP Cooktop with Hinged Glass Cover

Garbage Can

Pull-Out Pantry

Stainless Steel Backsplash

Stainless Steel Undermount Sink with Sink Cover

#### Lavatory

Accessory Rail

Ceramic Macerator Toilet

Curved Glass Shower Door (MBL)

Flip Down Towel Bar in Shower

Grab Handle in Shower

Medicine Cabinet (RL, RTB)

Retractable Self-Cleaning Shower Screen (RL, RTB)

Robe Hook in Shower

Shower Skylight

Shower with Integrated Storage

Stainless Steel Undermount Sink

Water Pump Switch in Lavatory

#### Entertainment

Exterior Cable TV Hookup

Mobile Data/Wi-Fi Extender with Integrated TV Antenna

Satellite Dish Pre-Wire

USB-A/USB-C Outlets in Bed and Living Areas

### Heating, Ventilating, and Air Conditioning

Air Conditioner – Truma Aventa Eco 13,500 BTU Ducted

Furnace - 19,000 BTU (RL, RTB)

Furnace - Truma Varioheat (MBL)

Lavatory Fan and Galley Fan

#### Electrical

120-V GFCI Protected Receptacles (Patio, Galley, and Lavatory)

12-V Battery Disconnect

3000-W Pure Sine Inverter with up to 150-A Battery Charger

30' Power Cord - 30 A

Battery – 270-Ah 12-V Smart Lithium with Internal Heating System

Generator – 4.0 kW Gas with Auto Start and Auto Changeover Switch

Multiplex Wiring Control System

Rear Storage 12-V Power Receptacle (RTB)

Surge Protector with Transfer Switch

#### Plumbing and LP Systems

Antifreeze Pick Up Kit
Black Tank Flushing System

Contained Sewer Hose

Exterior Shower

In-line Shower Vacuum Breaker

Liquid Propane Tank

Multiple Water Pump Switches

Quick-Connect Exterior Accessory LP Outlet

Tank Level and Battery Voltage Monitoring

Truma AquaGo Comfort Plus Water Heater

Water Filtration System

Water Heater Bypass Valve

Water Selector Valve (City Water or Water Tank Fill)

#### **Awning Packages**

Powered Legless Box Awning with Wind Sensor and LED Lights

Slide Topper Awning (MBL)

#### Certification

Canadian Certification – Mandatory for Canada

**RVIA Certification** 

#### Warranty

Ford Basic Limited 3 Years/60,000 km (36,000 miles)

Ford Powertrain Limited 5 Years/100,000 km (60,000 miles)

Triple E RV 2-Year Limited Coverage/ 40,000 km (24,000 miles)

#### **Optional Equipment**

AWD - Ford Transit Chassis with Intelligent All-Wheel Drive

Battery Upgrade – Additional 270-Ah 12-V Smart Lithium with Internal Heating System (540-Ah total)

Exterior Ladder

Exterior Table

Front Dinette Inflatable Mattress Kit (RL, RTB)

Integrated Shower Vacuum Breaker

Keyless Coach Entrance Door with Remote Fob

Macerator – Termination with Manual Disconnect

Overhead Cabinet Door Upgrade – Bianco White FENIX® Matte

Removable Front Table between Captain's Chairs (MBL)

Satellite - Auto Acquisition Winegard Road Trip 4 (DirectSD, DishHD, BellHD)

Solar Panels – 200-W Rigid Low-Profile with Control Panel

Solar Panels – 400-W Rigid Low-Profile with Control Panel



Height Including Air Conditioning 9' 11.5" (3,035 mm)



Wheelbase: 178" (4,522 mm)

Width: 7' 11" (2,416mm)

Overall Length: 24' 9" (7,544 mm)

Specifications	Murphy Bed Lounge W24MBL	Rear Lounge W24RL	Rear Twin Bed W24RTB
Gross Vehicle Weight Rating	11,000 lb (4,990 kg)	11,000 lb (4,990 kg)	11,000 lb (4,990 kg)
Wheelbase	178" (4,522 mm)	178" (4,522 mm)	178" (4,522 mm)
Length	24' 9" (7,544 mm)	24' 9" (7,544 mm)	24' 9" (7,544 mm)
Width	7' 11" (2,416 mm)	7' 11" (2,416 mm)	7' 11" (2,416 mm)
Height Including Air Conditioning	9' 11.5" (3,035 mm)	9' 11.5" (3,035 mm)	9' 11.5" (3,035 mm)
Interior Height	6' 5" (1,958 mm)	6' 5" (1,958 mm)	6' 5" (1,958 mm)
Fresh Water Capacity	33.5 US gal (127 L)	33.5 US gal (127 L)	36.5 US gal (138 L)
Grey Holding Tank Capacity	26.4 US gal (100 L)	26.4 US gal (100 L)	26.4 US gal (100 L)
Black Holding Tank Capacity	35 US gal (133 L)	35 US gal (133 L)	26.4 US gal (100 L)
Fuel Capacity	25 US gal (95 L)	25 US gal (95 L)	25 US gal (95 L)
Propane Capacity*	13.2 US gal (50 L)	13.2 US gal (50 L)	13.2 US gal (50 L)
Primary Bed	Manual Murphy Bed (65" × 74" Sleeping Area)	Manual Murphy Bed (58" × 74" Sleeping Area)	Twin Bed/Double Bed (2-32" × 74" or 1-64" × 74" Sleeping Area)
Secondary Bed	-	Optional Inflatable Bed for Front Dinette (45" × 88" Sleeping Area)	Optional Inflatable Bed for Front Dinette (45" × 88" Sleeping Area)
Primary TV	40" Smart TV with Lift, Sound Bar, Subwoofer	27" Smart TV with Sound Bar	27" Smart TV with Sound Bar
Secondary TV	Optional 40" Exterior Smart TV	27" Smart TV with Sound Bar	24" Smart TV
Exterior Storage Capacity	32 ft³ (902 L)	15 ft³ (416 L)	67 ft³ (1906 L)

<sup>\*</sup>Actual filled propane tank capacity is 80% of listing due to overfilling prevention device on tank.

Exterior storage capacity is approximate. Please visit leisurevans.com for a comprehensive list of standard and optional equipment.





MyLTV is the online home for Leisure Travel Vans owners. Within your personalized MyLTV dashboard you can learn more about your RV, join a Travelers Club, connect with other owners, earn rewards, view upcoming events and more.

#### leisurevans.com/myltv

#### **Product Resources**

MyLTV's Product Resources pages are where you go to learn all about your Leisure Travel Van. View your owner's manual or watch technical walkthrough videos showing you how to operate many features of your LTV.

#### **Component Resource Library**

View a list of many of the components found in your LTV, along with their respective serial numbers, manuals and warranty information.

#### **Storage Dimensions**

Find the storage dimensions of each cabinet within your LTV. This can be particularly useful if you have an LTV on order and would like to begin shopping for RV gear and accessories.

#### Help Center

Easily find answers to frequently asked questions in our ever-expanding Help Center. From how to get your Wi-Fi working to de-winterizing your LTV, our Help Center will get you back to enjoying your LTV. Access the Help Center at ltv.travel/help.

#### **Owners' Resources**



#### **Travelers Club**

One of the many benefits of owning an LTV is the ability to join a MyLTV Travelers Club in your area. Each regional club has a Club Leader that coordinates events and activities for their group. Learn more about the Travelers Club and how you can start connecting with other LTV owners today!

Itv.travel/clubs



#### **Ambassador Rewards Program**

MyLTV makes it easy to begin earning rewards for referring new customers to LTV. Request brochures, download pre-filled referral cards, submit claims and redeem your points, all within your MyLTV dashboard.

leisurevans.com/owners/arp

#### Newsletter

Stay informed with the Leisure Travel Vans email newsletter. Keep up to date on news, videos, product updates, promotions, and more. Sign up today!

leisurevans.com/newsletter



#### LTV Blog

Read stories that will make you feel like you were there, while igniting your desire to go. Find tips and advice that will enhance the time you spend in your home-on-wheels, and make it feel even more like home. Stay informed with the latest news and reviews. The LTV Blog is a source of ongoing inspiration that you don't want to miss.

leisurevans.com/blog

#### LTV [∴] PHOTO CONTEST

#### **Photo Contest**

Each year we conduct an Annual Photo Contest. Hundreds of stunning photos are submitted from all over North America. Enter a favorite photo (or photos) from your adventures, featuring your LTV, and you'll be entered to win one of several grand prizes.

leisurevans.com/photocontest

#### **Events**

Visit our events calendar to learn more about upcoming RV shows, MyLTV Travelers Club events, rallies and more.

leisurevans.com/events



#### The Leisure List Collections

The Leisure List Collections is a regular feature of the LTV Blog where owners offer personal recommendations and insights, based on their own experiences, in an ever-widening range of topics. Make trip-planning easy, get ideas for customizations and accessories in your LTV, and even discover new meals to try on your next trip.

ltv.travel/leisure-list



#### The Leisure List

Gather inspiration for your next RV adventure with the Leisure List trip planner. Plan your trip based on recommendations from other LTV owners, save your favourite locations, and even submit your own recommendations to be added to the site.

ltv.travel/II-guide

### **EXPLORERS**

#### **Explorers Team**

The Explorers Team program supports a community of RV travel enthusiasts who enjoy documenting and sharing their travels, tips and ideas with the world. Our goal is to inspire others to explore and discover new places to visit on their next RV adventure.

leisurevans.com/explorers

# **@Rally**

#### **Annual Fall Rally**

Every September, LTV owners trek to Manitoba to attend the annual rally hosted by Triple E RV. Events include technical seminars, tours of our manufacturing facility and other local attractions, great entertainment, and delicious food. The Rally is a great way to meet and interact with fellow Leisure Travel Vans owners.

leisurevans.com/rally

#### LTV Store

The LTV online store is stocked with high-quality, travel-tested goods and apparel, designed for a life spent outdoors.

shop.leisurevans.com



